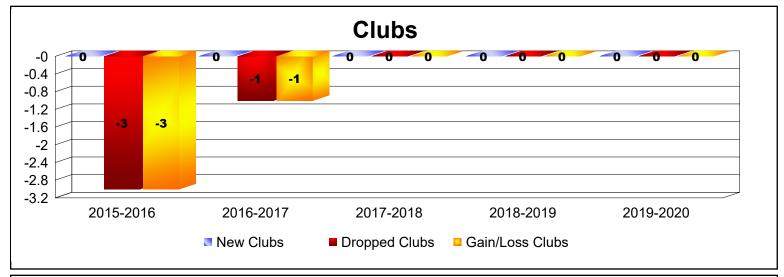
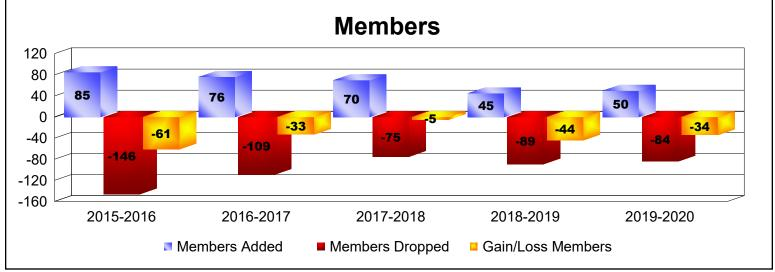
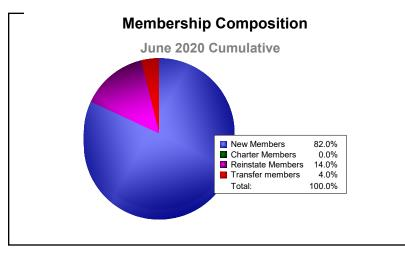
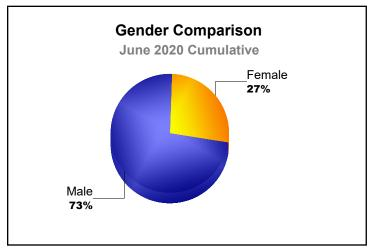
District 5 SW As of June 2020 Cumulative

Year	New Clubs	Dropped Clubs	Gain/ Loss Clubs	New Members	Charter Members	Reinstate Members	Transfer Members	Total Member Added	Total Members Dropped	Gain/ Loss Members
2015-2016	0	-3	-3	75	0	4	6	85	-146	-61
2016-2017	0	-1	-1	66	3	3	4	76	-109	-33
2017-2018	0	0	0	63	0	6	1	70	-75	-5
2018-2019	0	0	0	35	3	4	3	45	-89	-44
2019-2020	0	0	0	41	0	7	2	50	-84	-34
Average	0	-1	-1	56	1	5	3	65	-101	-35









MBR0065 Page 1 of 1 7/7/2020 3:49:03AM